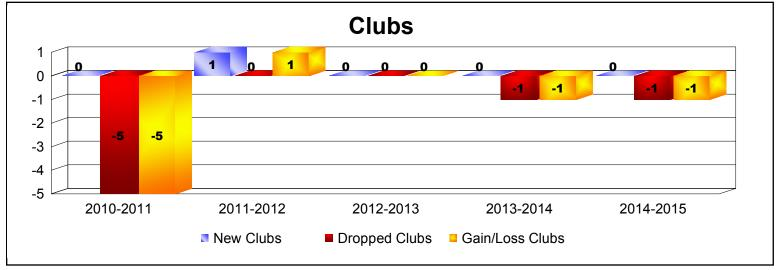
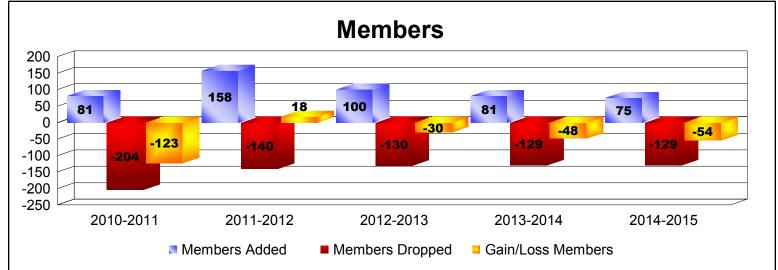
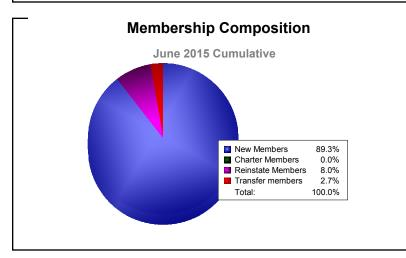
District 24 B

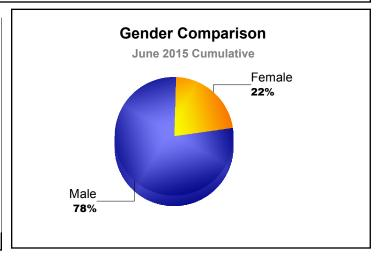
As of June 2015 Cumulative

Year	New Clubs	Dropped Clubs	Gain/ Loss Clubs	New Members	Charter Members	Reinstate Members	Transfer Members	Total Member Added	Total Members Dropped	Gain/ Loss Members
2010-2011	0	-5	-5	45	0	5	31	81	-204	-123
2011-2012	1	0	1	119	25	3	11	158	-140	18
2012-2013	0	0	0	87	0	5	8	100	-130	-30
2013-2014	0	-1	-1	72	0	2	7	81	-129	-48
2014-2015	0	-1	-1	67	0	6	2	75	-129	-54
Average	0	-1	-1	78	5	4	12	99	-146	-47









MBR0065 Page 1 of 1 7/23/2015 9:07:50AM